

Deep Cycle SLA battery (DC Series)

**DC1280** 

(12V8.0Ah/20hr)

### **DC Series**

Deep Cycle series batteries are designed to have a large amount of stored current discharged between charging sessions, with very heavy non-porous battery plates to withstand repeated major discharging and charging cycle(deep cycle). The Deep-cycle batteries uses a different chemistry for the plates active paste material, and a slightly stronger electrolyte than normal battery electrolyte, which allows for a much longer life in deep cycle applications.

## Application

- •Alarm System
- Cable Television
- Power tools
- •Emergency Power System
- Security System

### **General Features**

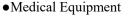
- •Sealed and maintenance free operation.
- •Non-Spillable construction design.
- •ABS containers and covers (UL94HB, UL94V-0) optional.
- •Safety valve installation for explosion proof .
- •High quality and high reliability.
- •Exceptional deep discharge recovery performance.
- •Low self discharge characteristic.
- Flexibility design for multiple install positions.

#### CONSTRUCTION

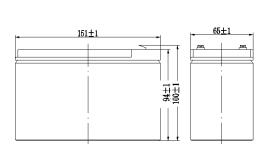
Component	Positive plate	Negative plate	Container	Cover	Safety valve	Terminal	Separator	Electrolyte
Raw material	Lead dioxide	Lead	ABS	ABS	Rubber	Copper	Fiberglass	Sulfuric acid

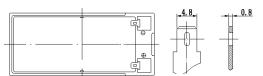
### TECHNOLOGY PARAMETER

Battery model	DC1280							
Designed Cycle Life	>350 Cycles @ -0.5CA to 9.6V							
Capacity	20hR(0.4A, 10.5V)	0hR(0.4A, 10.5V) 10hR(0.756A, 10.5V)		1hR(5.34A, 9.60V)				
(25℃)	8.0Ah 7.56Ah		6.7Ah	5.34Ah				
Dimensions	Length	Width	Height	Total Height				
Dimensions	151±1mm	65±1mm	94±1mm	100±1mm				
Approx. weight (±5%)	2.3Kg							
Internal resistance	Full charged at 25°C: Approx. 23.5mOhms							
Self discharge	3% of capacity declined per month at 25 $^{\circ}$ C (average)							
Capacity Affected	40 °C	25 °C	0 °C	-15 °C				
by Temp.(20HR)	102% 100%		85%	65%				
	Cycl	e use	Float use					
Charge Voltage (25℃)	14.4-14.7V(-30mV/°C	C), max. Current: 2.4A	13.6-13.8V(-20mV/°C)					



- •Solar and Wind Power System
- •Communication Equipment
- Control Equipment
- Toys











Deep Cycle SLA battery (DC Series)

# DC1280 (12V8.0Ah/20hr)

End Point									
Volts/Cell	5min	10min	15min	30min	1h	3h	5h	10h	20h
1.60V	29.7	20.8	15.9	8.92	5.34	2.24	1.46	0.795	0.436
1.65V	28.3	19.9	15.1	8.57	5.23	2.16	1.42	0.782	0.427
1.70V	26.6	18.8	14.3	8.20	5.10	2.09	1.38	0.766	0.418
1.75V	24.9	17.7	13.5	7.79	4.89	2.00	1.34	0.756	0.400
1.80V	23.2	16.7	12.8	7.40	4.65	1.91	1.30	0.741	0.393

#### Constant current discharge ratings-amperes at 25°C

### Constant power discharge ratings-watts at 25 $^\circ\!\!\mathrm{C}$

End Point									
Volts/Cell	5min	10min	15min	30min	1h	3h	5h	10h	20h
1.60V	55.0	38.5	29.5	16.7	10.0	4.23	2.78	1.52	0.84
1.65V	52.0	36.6	27.9	15.9	9.79	4.07	2.68	1.48	0.81
1.70V	48.6	34.4	26.3	15.2	9.49	3.91	2.59	1.45	0.79
1.75V	45.3	32.1	24.8	14.3	9.04	3.72	2.50	1.42	0.76
1.80V	41.8	30.1	23.1	13.5	8.51	3.52	2.40	1.38	0.73

